
# CALIFORNIA COMMERCIAL LEASING OFFICE AVAILABILITIES







GLENDALE, CALIFORNIA

## **535 BRAND**

ADDRESS 535 N Brand Blvd Glendale, CA 91203

CONTACT Scott Unger & Linda Lee
COMPANY Kidder Matthews

**PHONE** 626.873.1803 / 626.873.1802

#### AVAILABILITY

4,113 SF Available Immediately 2,772 SF Available Immediately 2,720 SF Available Immediately
,

#### **BUILDING FEATURES**

- Newly renovated building lobby, entry and monument sign
- · Located in the bustling Downtown Glendale district
- Walk score of 91 and is central to numerous restaurants and retail amenities within Downtown Glendale, The Glendale Galleria, The Americana at Brand, and various mixed-use retail and entertainment developments
- · Convenient access to the 134, 5, and 2 freeways
- · Close proximity to Hollywood Burbank Airport
- LA Metro bus and city shuttle stop located directly in front of the building



GLENDALE, CALIFORNIA

# 611 BRAND

ADDRESS 611 N Brand Blvd Glendale, CA 91203

CONTACT Bill Boyd, Linda Lee & Scott Unger

**COMPANY** Kidder Matthews


**PHONE** 626.873.1801 / 626.873.1802 /

626.873.1803

#### **AVAILABILITY**

Suite 600	24,418 SF	Full Floor or Demising Opportunities - Available Immediately
Suite 700	24,418 SF	Full Floor or Demising Opportunities - Available Immediately
Suite 1100	25,410 SF	Available Immediately
Suite 1400	25,372 SF	Available Immediately

- 14-story, 364,128 sq ft building in the heart of Glendale's Financial District
- Recently completed tenant amenity lounge & fitness center
- Central to numerous restaurants & retail amenities within Downtown Glendale
- · Convenient access to the 134, 5, and 2 freeways
- Close proximity to Hollywood Burbank Airport
- On-site management with 24/7 security



GLENDALE, CALIFORNIA

#### 700 BRAND

ADDRESS 700 N Brand Blvd Glendale, CA 91203
CONTACT Bill Boyd, Linda Lee & Dyser Company Kidder Matthews

**PHONE** 626.873.1801 / 626.873.1802 /

626.873.1803


#### BUILDING FEATURES

- Located in the bustling Downtown Glendale district
- · EV charging stations
- Walking distance to numerous restaurants & retail amenities within Downtown Glendale
- · Convenient access to the 134, 5, and 2 freeways
- Close proximity to Hollywood Burbank Airport

#### **AVAILABILITY**

Suite 220	3,112 SF	Available Immediately
Suite 300	5,942 SF	Available Immediately
Suite 370	5,178 SF	Available Immediately
Suite 440	4,264 SF	Available Immediately
Suite 500	3,463 SF	Available Immediately
Suite 570	1,232 SF	Available Immediately
Suite 590	2,963 SF	Available Immediately
Suite 800	2,804 SF	Available Immediately
Suite 840	2,302 SF	Available Immediately
Suite 920	2,875 SF	Available Immediately
0 11 1100	40 404 05	Call Classes Assettable to

Suite 1400 16,484 SF Full Floor - Available Immediately



HUNTINGTON BEACH, CALIFORNIA

# OCEAN PLAZA

ADDRESS 17011 Beach Blvd Huntington Beach,

CA 92647

CONTACT Jason Ward, John Harty & Adie

Jessup

COMPANY Cushman & Wakefield PHONE 949 955 7640 / 949 37


949.955.7640 / 949.372.4910 /

949.930.9258

#### AVAILABILITY

Suite 225	3,516 SF	Available Immediately su
Suite 300	3,828 SF	Available Immediately • 24
Suite 320	6,906 SF	Available Immediately • 10
Suite 350	4,542 SF	Available Immediately • Ce
Suite 400	5,177 SF	Available Immediately Jo
Suite 420	3,755 SF	Available Immediately
Suite 425	2,059 SF	Available Immediately
Suite 430	2,668 SF	Spec Suite - Available Immediately
Suite 530	2,553 SF	Available February 1, 2025
Suite 540	2,498 SF	Available Immediately
Suite 570	1,657 SF	Available Immediately
Suite 600	7,331 SF	Available Immediately
Suite 700	6,437 SF	Available Immediately
Suite 730	2,578 SF	Available Immediately
Suite 800	5,162 SF	Available Immediately
Suite 810	2,267 SF	Available Immediately
Suite 826	3,272 SF	Spec Suite Coming Soon
Suite 837	315 SF	Available Immediately
Suite 1000	8,859 SF	Available Immediately
Suite 1050	6,024 SF	Available Immediately
Suite 1120	1,660 SF	Available Immediately
Suite 1240	4,117 SF	Available Immediately
Suite 1260	4,051 SF	Available Immediately
Suite 1400	16,248 SF	Available Immediately
Suite 1500	16,368 SF	Available Immediately

- · Main lobby renovation recently completed
- Elevator modernization and cab renovation completed
- · On-Site property management
- Class "A," 15-story reflective glass tower with polished marble lobby
- Excellent retail amenities & tenant conference center
- 6-Story parking structure with ample space & surface parking throughout site
- · 24-hour keycard access
- 100% backup emergency power generators
- Central location convenient to freeways, LAX, and John Wayne Airports



LOS ANGELES, CALIFORNIA

# 2140 E 7th

ADDRESS 2118-2140 E 7th Place Los Angeles,

CA 90021

CONTACT Carle Pierose & Chris Bald

COMPANY Industry Partners PHONE 310.395.5151

#### **BUILDING FEATURES**

......

Full Floor Opportunity - Available Immediately

Full Floor Opportunity – Available Immediately

- · Located in the Arts District of DTLA
- Vintage brick building in a highly sought-after location
- Prominent arts district location adjacent to Bestia, Damian, Bon Temps & Stumptown
- · One block away from Warner Music Group HQ and Soho House

· Less than 1 mile to freeway 10 on/off-ramp

#### **AVAILABILITY**

Second Floor

Third Floor

2118 E 7th Place		
First Floor	8,334 SF	Full Floor Opportunity – Available Immediately
Second Floor	8,334 SF	Full Floor Opportunity – Available Immediately
Third Floor	8,334 SF	Full Floor Opportunity – Available Immediately
2140 E 7th Place		
First Floor	7,379 SF	Full Floor Opportunity – Available Immediately



LOS ANGELES, CALIFORNIA

7,015 SF

7,220 SF

## 315 WEST 9th

ADDRESS	315 W 9th St L	os Angeles, CA 90015	BUILDING FEATURES
CONTACT	Alex Bergeson & John Ollen		12 story office building located in Central Downtown LA
COMPANY	Newmark Knight Frank		<ul> <li>Blocks away from the 110 and 10 freeways</li> </ul>
PHONE	213.596.2240 /	310.491.2067	<ul> <li>Walking distance from the Staples Center, LA Live, and the Fashion District</li> </ul>
AVAILABILITY	,		<ul> <li>Traditional &amp; creative new spec suites available</li> </ul>
Suite 200	13,232 SF	Available Immediately	
Suite 300	4,952 SF		dy – Available Immediately
Suite 301	931 SF	Available Immediately	
Suite 308	1,578 SF		dy – Available Immediately
Suite 313	1,543 SF	Available Immediately	
Suite 400	3,929 SF		dy – Available Immediately
Suite 402	3,154 SF		dy – Available Immediately
Suite 408	3,154 SF		dy – Available Immediately
Suite 410 Suite 501	2,094 SF	Available Immediately	
Suite 503	7,765 SF	Move in Ready – Availab	le Immediately
Suite 503	441 SF	Available Immediately	
	13,377 SF	Move in Ready – Availab	ie immediately
Suite 700	4,643 SF	Available Immediately	In January Minkely
Suite 702	2,417 SF	Move in Ready – Availab	•
Suite 800	2,084 SF		dy – Available Immediately
Suite 808	3,058 SF	Available Immediately	
Suite 900	3,448 SF	Built to Suit Opportunity	– Available Immediately
Suite 902 Suite 1000	1,281 SF	Available Immediately	Build to Suit – Available Immediately
	11,249 SF 11,400 SF		Build to Suit – Available Infinediately  Build to Suit – Available Immediately
Suite 1100	4.926 SF	Build to Suit - Available Im	,
Suite 1250	4,920 SF	Duliu io Suit - Avallable Im	necialely
HOLLYWOOD, CALIFORNIA			





# 7000 ROMAINE


**ADDRESS** 7000 Romaine St Hollywood, CA 90038 CONTACT Scott Langendoen & Steve Bernier 213.246.2085 / 213.908.1250 PHONE .....

#### **BUILDING FEATURES**

- Beautiful high-ceiling, showroom, gallery or creative office space.
- · Gated & secure parking
- · Timeless architecture design & restored lobby
- · Located within the Hollywood Media District

### AVAILABILITY

AVAILABIL	-111	
Suite 101	1,228 RSF	Available Immediately
Suite 102	594 RSF	Available Immediately
Suite 103	386 RSF	Available Immediately
Suite 105	525 RSF	Available Immediately
Suite 107	663 RSF	Available Immediately
Suite 108	3,233 RSF	Available Immediately
Suite 111	4,470 RSF	Available Immediately
Suite 113	3,259 RSF	Available Immediately
Suite 943	771 RSF	Available Immediately



LOS ANGELES, CALIFORNIA

## 600 WILSHIRE

ADDRESS	600 Wilshire Blvd Los Angeles, CA 90017	
CONTACT	Alex Bergeson	
COMPANY	Newmark	
PHONE	310.596.2240	
AVAILABILITY		

AVAILABILITY		
Suite 201	2,830 SF	Available January 1, 2025
Suite 203	4,052 SF	Available Immediately

Available Immediately 5,308 SF Suite 302 4,264 SF Available Immediately 4,318 SF Available Immediately Suite 303 5,140 SF Available Immediately Suite 304 Suite 400 18,853 SF Available Immediately Available Immediately Suite 500 18,862 SF Available Immediately 6,589 SF Suite 600 Available Immediately Suite 610 7,925 SF Available Immediately Suite 760 3,403 SF Available Immediately Suite 1000 11,287 SF Available Immediately **Suite 1170** 2,003 SF Available Immediately **Suite 1400** 5,416 SF Suite 1520 3,363 SF Available Immediately **Suite 1550** 5,775 SF Suite 1600 4,716 SF Available Immediately Available Immediately **Suite 1650** 6,219 SF

Available Immediately


Available Immediately

Available Immediately

**BUILDING FEATURES** 

- · Sophisticated glass exterior and luxurious finishes in the main lobby and high-end common areas
- First class, highly capitalized ownership and on-site property management
- · 100% subterranean parking with convenient 24-
- · Adjacent to retail, restaurants, residential lofts, financial institutions, and the 7th Street Metro subway station
- Within easy walking distance of world-class fine dining and entertainment venues including The Crypto.com Arena, LA Live, The Bloc, and several theatres, museums, and private clubs

Typical Layout for Spec Suite – Available Immediately



LOS ANGELES, CALIFORNIA

3,194 SF

10.796 SF

10.804 SF

# **800 WILSHIRE**

**Suite 1660** 

**Suite 1700** 

**Suite 1750** 

**ADDRESS** 800 Wilshire Blvd Los Angeles,

CA 90017

CONTACT Alex Bergeson COMPANY Newmark PHONE 310.596.2240

# **AVAILABILITY**

		<ul> <li>Sprawling 16th-floor balconies running the</li> </ul>
Suite 103	2,891 SF	Available Immediately the building
Suite 200	14,967 SF	Available Immediately  • New private, dedicated, & well-funded ow
Suite 300	,	Available Immediately  Fasy & convenient access to 110 & 10 fre
Suite 400	4,806 SF	Available immediately
Suite 450	7,203 SF	Available Immediately • 24-hour building security & subterranean
Suite 500	10,363 SF	Available Immediately
Suite 550	2,661 SF	Available Immediately
Suite 600	7,531 SF	Available Immediately
Suite 620	1,322 SF	Available April 1, 2025
Suite 710	3,247 SF	Available Immediately
Suite 750	5,748 SF	Available Immediately
Suite 800	8,086 SF	Available Immediately
Suite 808	2,446 SF	Available Immediately
Suite 820	1,893 SF	Available Immediately
Suite 860	, -	Available Immediately
Suite 900	11,11001	Available Immediately
Suite 100	<b>0</b> 3,350 SF	Available Immediately
Suite 101	<b>0</b> 3,020 SF	Available Immediately
Suite 105	<b>0</b> 3,100 SF	Available Immediately
Suite 1100	<b>0</b> 14,437 SF	Available Immediately
Suite 120	<b>0</b> 14,438 SF	Spec Suite Typical Plan – Full Floor Opportunity – Available Immediately
Suite 130	<b>1</b> 6,377 SF	Spec Suite Typical Plan – Available Immediately
Suite 1320	0 2,981 SF	Available Immediately
Suite 140	<b>0</b> 4,646 SF	Available Immediately
Suite 145	<b>0</b> 3,177 SF	Available Immediately

#### **BUILDING FEATURES**

- · One block from \$1.2 Billion Wilshire Grand skyscraper, 7th St Metro Station, & The BLOC retail revitalization project
- Fed-Ex & LA-based artisan pizza chain 800 Degrees on Ground Floor
- · Brand-new modern lobby and common areas
- · Tenant lounge and conference facility being built
- · Sprawling 16th-floor balconies running the length of the building
- · New private, dedicated, & well-funded ownership
- · Easy & convenient access to 110 & 10 freeways
- · 24-hour building security & subterranean parking

Available Immediately

Available Immediately

Available Immediately

3,016 SF


2 177 SF

14,412 SF

Suite 1510

Suite 1550

**Suite 1600** 



LOS ANGELES, CALIFORNIA

#### ATRIA WEST

ADDRESS FAST BUILDING - 10585 Santa Monica

Blvd Los Angeles, CA 90025 WEST BUILDING - 10635 Santa Monica Blvd Los Angeles, CA 90025 COTTAGES - 10669-10685 Santa Monica Blvd Los Angeles, CA 90025

CONTACT Peter Hajimihalis, Jaclyn Ward & Cassie

Trosclaii COMPANY JI I

PHONE 213.239.6399 | 310.595.3618 | 310.595.3613 ......

#### **BUILDING FEATURES**

- · 2 buildings & 4 historic cottages
- · Large floor plates
- · Green maintenance practice
- · Walking distance to Westfield Century City Mall and numerous restaurants & amenities

Available Immediately

Available Immediately

Available Immediately

Available Immediately

VIEW WEBSITE	

**AVAILABILITY Grove Cottages** West Building Suite 10669 959 SF Available Immediately Suite 105 1,355 SF Spec Suite – Available Immediately Suite 10681 Suite 10675A 1,383 SF Suite 115 2 107 SF 1,363 SF Suite 135 2,834 SF Spec Suite - Coming Soon Suite 10683 919 SF Suite 145 5,306 SF Available Immediately Suite 10685 1,638 SF Available January 1, 2025 1.769 SF Available Immediately Suite 160 Suite 190 767 SF Available Immediately 3,023 SF Suite 305 Available Immediately Suite 315 1,049 SF Available Immediately

Available Immediately

LOS ANGELES, CALIFORNIA

1,742 SF

# ONNI TIMES SQUARE

**ADDRESS** 202 W 1st Street Los Angeles, CA 90012 CONTACT Dana Vargas COMPANY JLL PHONE 213.239.6121

AVAILABILITY The Times South

Suite 340

19.330 SF Available Immediately Suite 200 Suite 300 18,388 SF Available Immediately 3 715 SF Suite 400 Available April 1, 2025 Suite 420 3,523 SF Available Immediately Suite 430 3.113 SF Available Immediately Creative build-to-suit Suite 500 19 454 SF Opportunity Creative build-to-suit 18,906 SF Suite 600

Opportunity Suite 700 13,381 SF Spec Suite - Available Immediately

2.254 SF Suite 725 Available Immediately Suite 825 3,886 SF Spec Suite - Available Immediately Suite 900 21.279 SF Full Floor Opportunity Available Suite 1000 19,797 SF

The Plant Building

Suite 200 32,027 SF Available Immediately Suite 300 28,258 SF Available Immediately Suite 400 12.163 SF Available Immediately

The Times West

Suite 200 24.753 SF Available Immediately Suite 300 29.919 SF Available Immediately

The Times North Suite 170 2 921 SF

Suite 200 26,449 SF Full Floor Opportunity - Available Immediately Suite 300 29,467 SF Full Floor Opportunity - Available Immediately Suite 420 4,880 SF Available Immediately

Suite 430 5.431 SF Available Immediately Suite 435 6,136 SF Available Immediately **BUILDING FEATURES** 

office hub

uncompromised amenities

· Incredible architecture, dazzling lobbies &

· Centrally located at the very heart of LA

attentive 24-hour security force

Market and Bunker Hill

· Managed by an excellent on-site team & an

· Short walk from Museum Row, Grand Central

· Just blocks from the 110 and 10 freeways, in

addition to other major public transportation hubs

phenomenal creative office opportunities, and

· Situated within a synergistic, three building creative



LOS ANGELES, CALIFORNIA

# **WESTERN PACIFIC**

ADDRESS 1031 S Broadway Los Angeles, CA

90015

CONTACT Dana Vargas

COMPANY JLL

**PHONE** 213.239.6121

#### **BUILDING FEATURES**

- Highly visible presence at the very heart of the most talked about neighborhood in LA
- Vast window line with encumbered, 360-degree views
- Exceptionally capable, well-capitalized and experienced landlord intently focused on "the tenant experience"
- Next door to thousands of brand new luxury residential units and a thriving urban community
- Spec Suite Available Immediately
  Surrounded by new food concepts, chic boutique
  Spec Suite Coming Soon!

  hotels and world-class entertainment venues
  - Over 1,000 subterranean parking spaces available at the new Broadway Palace across the street
  - Prominent user signage available

#### **AVAILABILITY**

9,036 SF Suite 203 Suite 505 5,040 SF Spec Suite Coming Soon! Shell Space - Available Suite 510 10,394 SF Immediately Shell Space – Available Immediately 6th Floor 20,102 SF 7th Floor 20,102 SF Available Immediately 8th Floor 20,102 SF Available Immediately Available Immediately -20,102 SF 9th Floor Second Generation Space Available Immediately -10th Floor 20 102 SF Second Generation Space Available Immediately -19,995 SF 11th Floor Second Generation Space Available Immediately 12th Floor 19,701 SF Second Generation Space

# VIEW WEBSITE

LOS ANGELES, CALIFORNIA

# **WILSHIRE COURTYARD**

ADDRESS 5700 & 5750 Wilshire Blvd Los

Angeles, CA 90036

CONTACT John Zanetos & Kelli Snyder & Chris

Penrose & Patrick Amos

COMPANY CBRE

PHONE 310.529.8770 | 310.245.5636 | 213.709.8854 |

310.903.6904

#### **BUILDING FEATURES**

- Totals over 1 million sq ft on 8.7 acres
- · Expansive outdoor areas with communal seating
- Large floor plates with balconies perfect for open creative space


#### **AVAILABILITY**

#### 5700 Wilshire Blvd

Suite 120 Suite 120B Suite 120C Suite 125 Suite 200 Suite 250 Suite 275 Suite 285 Suite 300 Suite 370 Suite 370 Suite 380 Suite 400 Suite 400 Suite 400 Suite 400	3,885 SF 14,314 SF 3,006 SF 10,643 SF 30,398 SF 41,274 SF 6,910 SF 6,866 SF 21,601 SF 40,071 SF 40,071 SF 3,463 SF 7,726 SF 86,568 SF 51,409 SF	Available Immediately Available January 1, 2025 Available January 1, 2025 Available Immediately Spec Suite Coming Soon Available Immediately Available Immediately Available Immediately
Suite 300 Suite 325 Suite 370 Suite 380 Suite 400	6,866 SF 21,601 SF 40,071 SF 3,463 SF 7,726 SF 86,568 SF 51,409 SF 35,159 SF 5,471 SF 29,832 SF 17,528 SF 13,376 SF 8,876 SF	Available Immediately Available January 1, 2025 Available January 1, 2025 Available Immediately Spec Suite Coming Soon Available Immediately !
Suite 600	11,626 SF	Available Immediately

#### 5750 Wilshire Blvd

Suite 140	1,142 SF	Available Immediately
Suite 250	46,951 SF	Available Immediately
Suite 510	11,392 SF	Available Immediately
Suite 600	26,152 SF	Available Immediately



MANHATTAN BEACH, CALIFORNIA

# MANHATTAN BEACH TOWERS

ADDRESS 1230 Rosecrans Avenue Manhattan

Beach, CA 90266

CONTACT Tom Sheets & Quint Carroll

CBRE

**PHONE** 310.363.4943 / 310.363.4973

#### AVAILABILITY 1230 Rosecrans

Suite 680

COMPANY

2,458 SF Suite 115 Available Immediately Suite 160/1706,343 SF Available Immediately Suite 200 8,883 SF Available December 1, 2024 Build to Suit Opportunity -Suite 210 1,565 SF Available Immediately Suite 480 Available Immediately 3,780 SF Suite 540 Available Immediately 4,481 SF Available December 1, 2024 Suite 610 1.305 SF Spec Suite Coming Soon! Suite 650 4,616 SF


Available Immediately

#### **BUILDING FEATURES**

- · Certified LEED Gold Building
- Centrally located in the heart of El Segundo and Manhattan Beaches, directly adjacent and walking distance to The Pointe, Manhattan Village, and Plaza El Segundo dining, shopping, and entertainment.
- With 6 floors of Class A office space, Manhattan Beach Towers is the tallest project in Manhattan Beach
- Parking ratio 3.3:1,000 sq ft

#### 1240 Rosecrans

Suite 100 Suite 200	14,203 SF 27,095 SF	Available Immediately Available Immediately
Suite 302	8,222 SF	Available Immediately
Suite 600	29,488 SF	Available Immediately



LOS ANGELES, CALIFORNIA

5,181 SF

#### **1212 SOUTH FLOWER**

ADDRESS 1212 South Flower Los Angeles, CA 90015

COMPANY JL

**PHONE** 213.418.1634

#### AVAILABILITY


Basement	6,526 SF	Available Immediately
Suite 200	13,109 SF	Available Immediately
Suite 300	13,109 SF	Available Immediately
Suite 400	13,109 SF	Available Immediately
Suite 500	13,113 SF	Available Immediately

- 5 story office building located in the middle of DTLA, being directly adjacent to the crypto.com Arena, LA Live, and the Nikon Theater
- · Abundant surface parking
- Located along the Metro Blue Line with Pico Station just a few steps away

# CHICAGO COMMERCIAL LEASING OFFICE AVAILABILITIES







CHICAGO, ILLINOIS

# 200 N LASALLE

ADDRESS 200 North LaSalle Chicago, IL

60601

CONTACT Benjamin Cleveland & Mark

Gunderson

COMPANY Stream Realty

PHONE 312.448.6221 / 312.448.8645

3 868 SE

#### **BUILDING FEATURES**

- · Landmark, Class "A" high-rise in the heart of downtown Chicago's central business district
- · Located on the northwest corner of Lake and North LaSalle streets in The Loop, the historic
- · center of downtown Chicago
- Incorporates 643,323 rentable sq. ft
- · Near proximity to Thompson Center, City Hall/ County Building, Daley Center, and all major
- · METRA/CTA trains

ull Floor Opportunity


#### **AVAILABILITY** Suite #425

Suite #425	3,868 SF	Available immediately
Suite #500	23,516 SF	Available Immediately – Full Floor Oppor
Suite #600	23,149 SF	Available Immediately
Suite #810	4,000 SF	Available Immediately
Suite #1400	23,516 SF	Available Immediately – Move-In Ready
Suite #1500	4,257 SF	Available Immediately
Suite #1650	12,181 SF	Available Immediately
Suite #1700	6,150 SF	Available Immediately
Suite #1720	4,843 SF	Available Immediately
Suite #1745	8,154 SF	Available Immediately
Suite #1890	2,026 SF	Available Immediately
Suite #2200	24,032 SF	Available Immediately
Suite #2360	2,662 SF	Available Immediately
Suite #2420	7,029 SF	Available Immediately
Suite #2600	7,279 SF	Available Immediately
Suite #2630	3,551 SF	Available Immediately
Suite #2675	2,456 SF	Available Immediately
Suite #2700	14,673 SF	Available Immediately
Suite #2715	6,240 SF	Available Immediately - Spec Suite Com
Suite #2820	1,210 SF	Available Immediately
Suite #2900	20,048 SF	Available Immediately

pec Suite Coming January 2025

Available Immediately - Full Floor Opportunity Suite #3000 24,032 SF

Available Immediately



CHICAGO, ILLINOIS

# **550 WEST VAN BUREN**

**ADDRESS** 550 West Van Buren Chicago, IL

60607

CONTACT Benjamin Cleveland & Mark

Gunderson

COMPANY Stream Realty

**PHONE** 312.448.6221 / 312.448.8645

3 634 SF

#### **BUILDING FEATURES**

- · 24-hour key card access for front door, turnstiles, elevators, dock, garage; compatible with many tenant systems
- · 24-hour manned security
- Efficient 20,667 sq.ft. column-free floor plates
- · Indoor heated executive parking for 17 cars
- · 1,700 car self-parking garage across the street
- CTA bus stops in front of building: #60, #157, #125
- · Close to CTA blue line
- · Close proximity to highways

#### **AVAILABILITY**


Suite #1530

Suite #100	1.251 SF	Available Immediately
Suite #200	21,159 SF	Available Immediately
Suite #330	5,693 SF	Available Immediately
Suite #600	20,667 SF	Available Immediately
Suite #700	20,667 SF	Available Immediately
Suite #1150	6,229 SF	Available Immediately
Suite #1510	6,679 SF	Spec Suite - Available I

le Immediately Spec Suite Move-In Ready - Available Immediately

# **FEATURED PROPERTIES**

# **NOW LEASING**



CHICAGO, ILLINOIS

# **OLD TOWN PARK 3**

**ADDRESS** 224 West Hill St. Chicago, IL 60610 CONTACT Eric Myers & Kathleen Bertrand

**COMPANY** Transwestern

**PHONE** 312.881.7017 / 312.881.7046

AVAILABILITY

**5TH FLOOR** Suite #500 Suite #510 Suite #520 Suite #530

39,272 SF Available Immediately 5.728 SF Available Immediately 7,941 SF Available Immediately 13,838 SF Available Immediately 11,765 SF Available Immediately

#### **BUILDING FEATURES**

- 70,000 sq ft of premium office space
- River North meets Old Town in a luxury high rise
- · New construction office space
- · Exclusive office entrance
- · Abundant parking
- · Convenient transportation options
- · Total access to unparalleled amenities

# **COMING SOON**



CHICAGO, ILLINOIS

#### **225 RANDOLPH**

**ADDRESS** 225 W Randolph St Chicago, IL 60606

Jack O'Brien, Matt Whipple & Dan Heckman

**COMPANY** Telos Group 312.907.2133 / 312.477.2939 / **PHONE** 

312.771.3211

AVAILABILITY

CONTACT

Coming Soon!

- · Chicago's newest landmark located at the southeast corner of Franklin and Randolph
- · Streets in the heart of the West Loop
- · Contains almost 850,000 sq ft of space
- · 88-stall underground parking garage
- · Outdoor plaza areas on the north and west sides of the building
- · Immediate proximity to Chicago's two major commuter-rail stations


# SEATTLE COMMERCIAL LEASING OFFICE AVAILABILITIES





# **FEATURED PROPERTIES**

# **NOW LEASING**



SEATTLE, WASHINGTON

# **1411 FOURTH AVENUE**

ADDRESS 1411 4th Avenue Seattle, WA

98101

**CONTACT** Joe Gowan & Lloyd Low

COMPANY JLL

**PHONE** 206.607.1738 / 206.607.1796

#### BUILDING FEATURES

- Transit oriented CBD location with immediate access to the 3rd Avenue public transit corridor, Interstate 5 and Highway 99
- · Landmark Historic Building
- Centrally located in the heart of Seattle's Central Business District on the Northwest Corner of 4th Avenue and Union Street
- Situated only three blocks from the iconic Pike Place Market, within walking distance of Pacific Place Mall, the Washington State Convention Center and countless other dining, shopping and retail amenities
- · HVAC Installation

#### **AVAILABILITY**

Suite 200	12,490 SF	Available Immediately
Suite 300	7,973 SF	Available Immediately
Suite 400	8,595 SF	Available Immediately
Suite 500	8,582 SF	Available Immediately
Suite 600	8,582 SF	Available Immediately
Suite 700	8,582 SF	Available Immediately
Suite 800	8,595 SF	Available Immediately
Suite 900	8,587 SF	Available Immediately
Suite 1000	8,587 SF	Available Immediately
Suite 1300	8,587 SF	Available Immediately
Suite 1400	8,600 SF	Available Immediately
Suite 1503	506.42 SF	Available Immediately
Suite 1525	252.16 SF	Available Immediately
Suite 1550	1,377.4 SF	Available Immediately

# **COMING SOON**



SEATTLE, WASHINGTON

# **1120 JOHN STREET**

ADDRESS 1120 John St Seattle, WA 98109
CONTACT Joe Gowan, Lisa Stewart & Lloyd Low

COMPANY JL

**PHONE** 206.607.1738 / 206.607.1706 /

206.607.1796

AVAILABILITY

COMING SOON!



# **ONNI.COM**