



PREMIER OFFICE SPACE FOR LEASE
PRIME LOCATION | PEAK FLEXIBILITY







TAKE A FRESH LOOK

At Wilshire Courtyard, stunning new amenities and light-filled, sophisticated spaces bring calm, creative energy to every workday. Wilshire Courtyard is a different kind of workplace: upscale but not uptight, exclusive but welcoming, and infinitely flexible with spaces that work for any need. And its unbeatable location will be your company's biggest asset, putting you in the ideal spot to maximize connectivity and lifestyle.

2 LOW-RISE BUILDINGS AVAILABILITIES
RANGING FROM
1,100 SF-104,692 SF

1,002,766 TOTAL SF LEASE TERMS
OF 3-15 YEARS

3:1000 PARKING RATIO 5-TIME TOBY AWARD WINNER

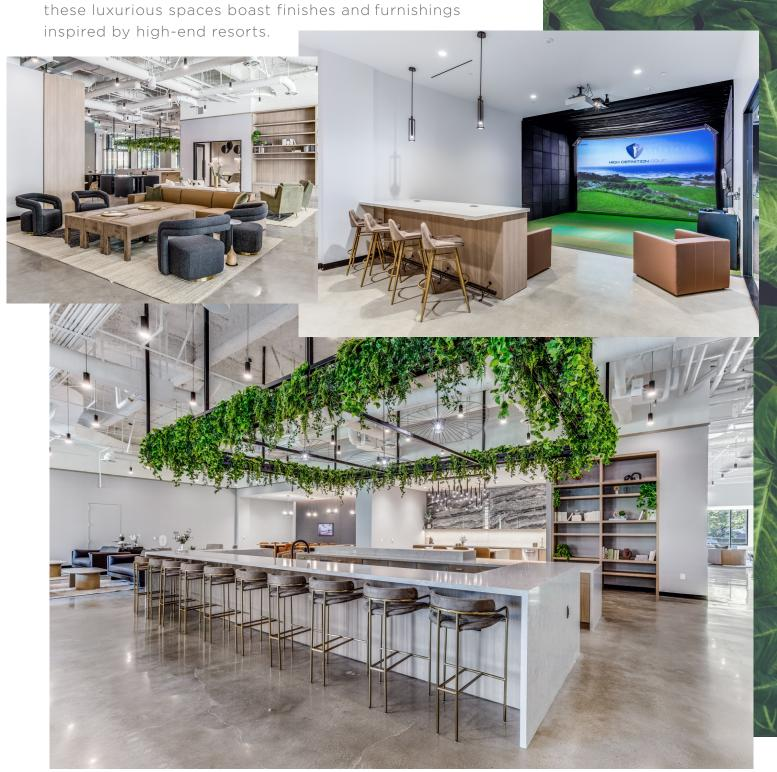



OPEN AIR LOBBIES STAFFED 24/7

CREATIVE SPEC SUITES

EXCELLENT
WALKABILITY 95/100 WALK SCORE

13'-18.6' CEILING HEIGHTS Wilshire Courtyard's amenities have went next-level, with a new, exquisitely designed tenant lounge featuring a fireplace and state-of-the-art golf simulator. Perfect for hosting memorable events and building relationships, these luxurious spaces boast finishes and furnishings inspired by high-end resorts.





VARIETY & FLEXIBILITY

AVAILABILITIES

With move-in ready spec suites, shell spaces ready for customization, and build-to-suit opportunities that take the hassle out of building your office space, Wilshire Courtyard has something for everyone. And with over a million total square feet, there's room for growing businesses to scale up.



SUITE	SF	NOTES				
FIRST FLOOR	!					
Suite 100	5,794 SF	View Listing				
Suite 140	1,142 SF	View Listing				
Suite 170	832 SF	View Listing				
SECOND FLO	OR					
Suite 250	46,951 SF	Shell condition. Ready for TI.				
FIFTH FLOOR	!					
Suite 510	11,392 SF	View Listing				
SIXTH FLOOR						
Suite 640	8,861 SF	Available January 1, 2024				









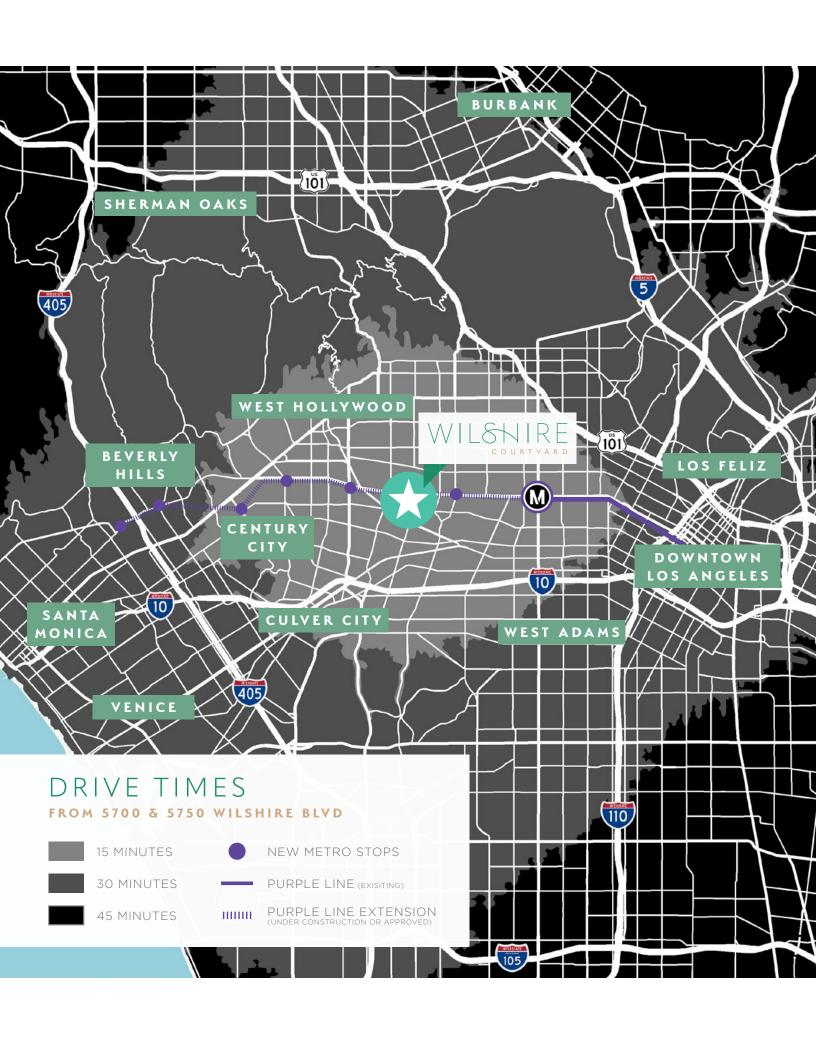


5700 WILSHIRE BLVD

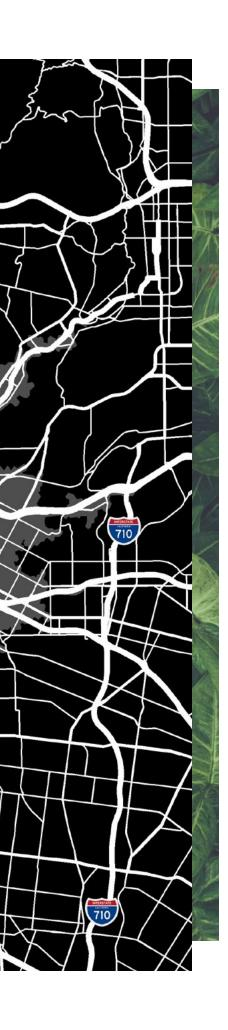
SUITE	SF	NOTES	SUITE	SF	NOTES	
FIRST FLOOR			FOURTH FLOOR (CONTIGUOUS AVAILABLE FOR 104,692 RSF)			
Suite 120 View Listing	3,885 SF	Shell condition. Ready for TI.	Suite 400 View Listing	86,568 SF	37 offices, 47 huddle/conference rooms and 3 kitchens.	
Suite 120B View Listing	14,314 SF	7 window offices, 14 interior offices, kitchen, large open work area.	Suite 400A View Listing	51,409 SF	5 offices, 25 huddle/conference rooms and 2 kitchens.	
Suite 120C View Listing	3,006 SF	Interior office.	Suite 400B View Listing	35,159 SF	32 offices, 22 huddle/conference rooms and 2 kitchen.	
Suite 125 View Listing	10,643 SF	Shell condition. Ready for TI.	Suite 456 View Listing	6,932 SF	Available now. Shell condition ready for TI. Access to private outdoor balcony.	
Suite 130 View Listing	1,708 SF	2 offices and open work area.	Suite 460 View Listing	3,656 SF	2 offices, 1 huddle/conference and kitchen	
SECOND FLOOR (CONTIGUOUS AVAILABLE FOR 86,568 RSF)			VICW LISTING		7 offices. 1 conference room	
Suite 200	30,398 SF	40 offices, 4 breakout rooms and large open work area. Available 12/1/23.	Suite 475 View Listing	4,110 SF	and kitchen	
View Listing Suite 250 View Listing	41,274 SF	31 Offices, 21 recording studios, 2 conference rooms, and kitchen.	Suite 480 View Listing	5,471 SF	New spec suite available now. 3 offices, 1 conference room and large open work area. Access to private outdoor balcony.	
0 11 075	0.040.0=	8 offices, 1 conference room and open	FIFTH FLOOR			
Suite 275 View Listing	6,910 SF	work area.	Suite 500 View Listing	29,832 SF	20 offices, 1 conference room and kitchen. Available 11/1/23.	
Suite 285 View Listing	6,866 SF	6 offices, conference room, open work area. Available 11/1/23.	VICW LISTING			
THIRD FLOO	R		Suite 510 View Listing	13,376 SF	18 offices, 1 conference room and kitchen. Available 11/1/23.	
Suite 330 View Listing	3,744 SF	Spec suite with 3 offices, conference room, open workspace and kitchen. Access to private outdoor balcony.	Suite 540 View Listing	28,037 SF	Available Now. 12 offices, 13 conference rooms, 2 kitchens, ample open work area.	
Suite 370 View Listing	3,463 SF	3 offices, 1 conference room and open work area.	Suite 560 View Listing	8,568 SF	19 offices, 2 conference rooms and kitchen. Available 11/1/23.	
Suite 380 7. View Listing		Available now. 14 offices, 2 conference rooms and large open work area.	SIXTH FLOOR			
	7,726 SF		Suite 600 View Listing	11,626 SF	Shell condition. Ready for TI. Access to private balcony.	











MAKE YOUR LOCATION YOUR

BIGGEST ASSET

Save your energy for the workday, not the commute. At Wilshire Courtyard you're just minutes from Culver City, West Hollywood, Beverly Hills, and Century City, and on the Metro Purple Line extension coming in 2024.

LOCATION HIGHLIGHTS

10 MINUTES

MINUTES

FROM MAJOR STUDIOS

ON METRO PURPLE LINE
EXTENSION (COMING 2024)

30-MINUTE

COMMUTE FROM DTLA, BURBANK, & SANTA MONICA

CULTURE. FASHION. MAXIMUM CONVENIENCE. IT'S ALL HERE.

IN THE HEART OF MUSEUM ROW ON THE MIRACLE MILE

5-MINUTE

DRIVE FROM THE GROVE

VALET & SELF PARKING
AVAILABLE

EV CHARGING
STATIONS

CAR WASH



WALKABLE AMENITIES

Starbucks Five Guys LACMA

Ono Hawaiian BBQ

LA Fitness

Eistein Bros. Bagles

Equinox

Johnnie's

The Coffee Bean & Tea Leaf

Chipotle

El Cartel

Energy Life Cafe

Black Dog Coffee House

Comfort Kitchen

Roll Call Sushi

Baja Fresh


The Counter Custom Burgers

Craft Comtemporary

Yuko Kitchen

Milk Jar Cookies

Mixt



THE GROVE

Nordstrom

RayBan EBar

J.Crew Nike

GAP Coach


The Cheesecake Factory Goundwork

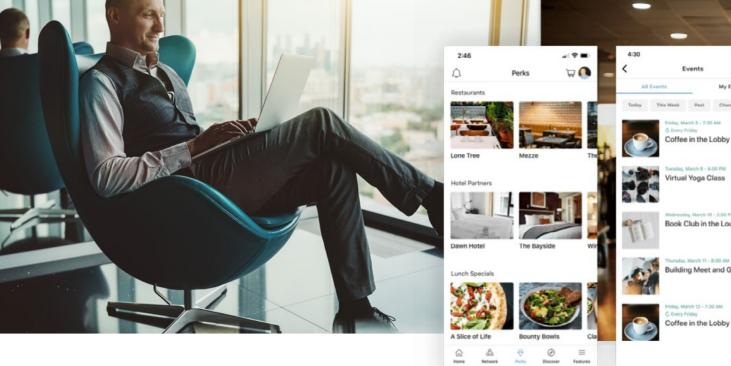
Crate & Barrel Spinkles

Laduree Sephora


Apple

Athleta La Piazza Wholefoods Wood Ranch Alo Yoga Vince Ralphs Banana Republic Mage Maggiano Rite Aid Michael Kors Halo Top Trader Joe's





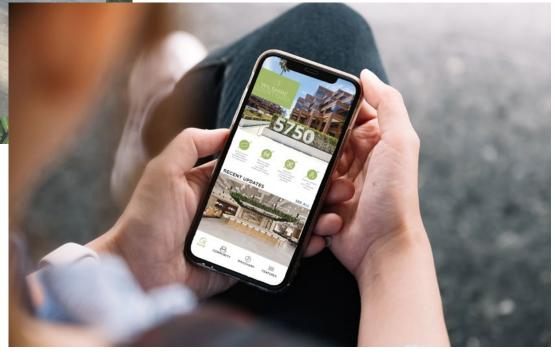


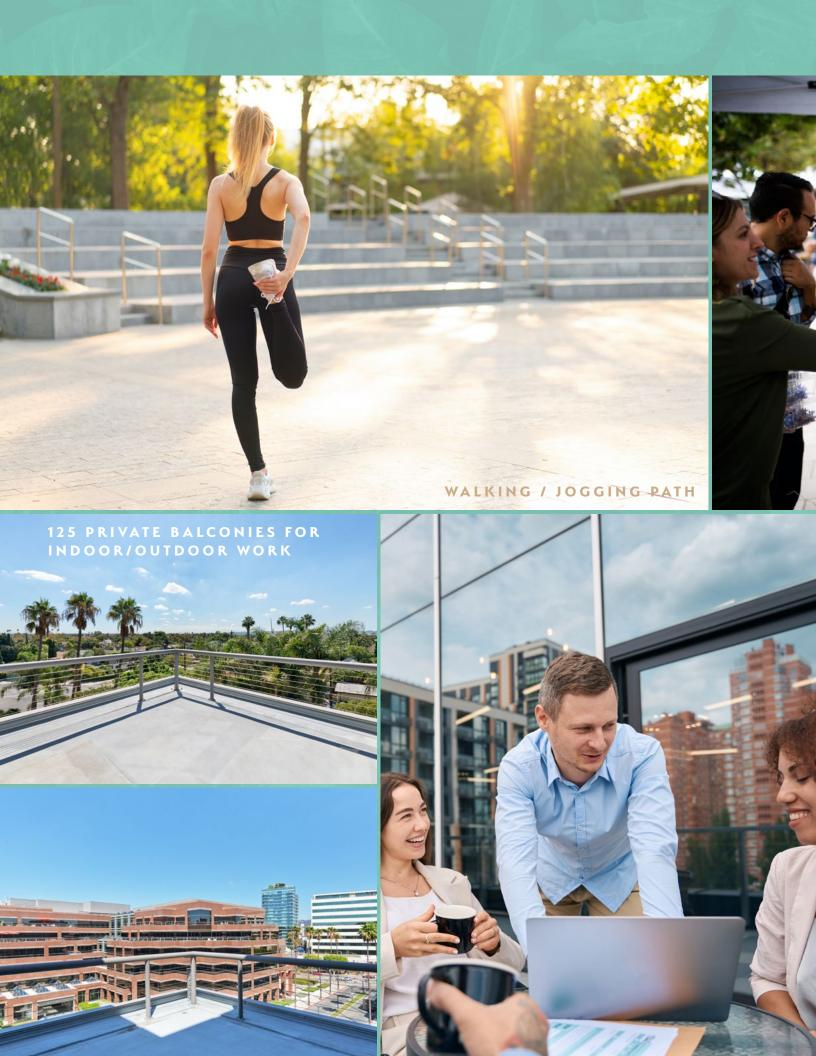


THE TENANT EXPERIENCE

Onni is an experienced landlord committed to delivering an outstanding tenant experience. Take advantage of Onni's in-house space planning, seamless build-to-suit options, and enjoy effortless access and service through the VTS Rise platform.









LIFE LIVED

WELL.

Wellness-enhancing amenities are essential for a healthy lifestyle and a productive work environment.
Wilshire Courtyard's outdoor spaces are an oasis in the city – a place to breathe, think, connect, and embrace nature.



COURTYARD



FOR MORE INFORMATION, PLEASE CONTACT:

JOHN ZANETOS

Executive Vice President +1 310 520 8770 john.zanetos@cbre.com CA Lic. 01346686

KELLI SNYDER

Senior Associate +1 310 245 5636 kelli.snyder@cbre.com CA Lic. 02004355

CHRIS PENROSE

Senior Vice President +1 213 709 8854 chris.penrose@cbre.com CA Lic. 01840456

PATRICK AMOS

Senior Vice President +1 310 903 6904 patrick.amos@cbre.com CA Lic. 01886581





©2023 Cushman & Wakefield. All rights reserved. The information contained in this communication is strictly confidential. This information has been obtained from sources believed to be reliable but has not been verified. NO WARRANTY OR REPRESENTATION, EXPRESS OR IMPLIED, IS MADE AS TO THE CONDITION OF THE PROPERTY (OR PROPERTIES) REFERENCED HEREIN OR AS TO THE ACCURACY OR COMPLETENESS OF THE INFORMATION CONTAINED HEREIN, AND SAME IS SUBMITTED SUBJECT TO ERRORS, OMISSIONS, CHANGE OF PRICE, RENTAL OR OTHER CONDITIONS, WITHDRAWAL WITHOUT NOTICE, AND TO ANY SPECIAL LISTING CONDITIONS IMPOSED BY THE PROPERTY OWNER(S). ANY PROJECTIONS, OPINIONS OR ESTIMATES ARE SUBJECT TO UNCERTAINTY AND DO NOT SIGNIFY CURRENT OR FUTURE PROPERTY PERFORMANCE. COE-PM-WEST- 06/12/23